## **COVID-19** Antibody Tests

### **Important Shipping Instructions**

Clearly print Patient Name (First & Last), Date of Birth & Specimen Collection Date on Serum Transfer Tube and Test Reguisition Form.

Test Requisition Form must also include:

- All Patient Information
- Practitioner's Name
- Requested Test
- Specimen Storage
- Payment Information

Missing or incomplete test request information will delay processing and extend turn-around time. Specimen may not be safely shipped at ambient temperature. For tracking purposes, keep a copy of your tracking number.

## **Shipping Within** the US

Stick FedEx Express Billable Stamp onto Clinical Pak.

Stamps are prepaid for FedEx 2-Day delivery. Contact FedEx for pickup: 1.800.463.3339.

Do not initiate or request Saturday pickup or delivery from FedEx. Additional shipping charges will be incurred.

### Attention Washington, Alaska, Hawaii, & Puerto Rico

Mail specimen via US Postal Service with the prepaid Priority Mail Small Flat Rate Box provided. A more immediate delivery is at the cost of the practitioner.

## **Shipping from** Canada

Shipping Contents Include:

- 1 Large Clinical Pak
- 1 FedEx self-adhesive pouch with mailing label (attached to Clinical pak)
- 2 Waybills (prepacked in Fed-ex pouch)
- 1 commercial invoice (prepacked in Fed-ex pouch)

Place Crush proof Cardboard box inside FedEx Clinic Pak and seal.

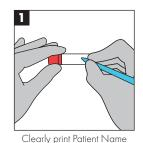
Do not remove the enclosed waybills and commercial invoice from inside the self-adhesive fed-ex pouch.

Contact FedEx for pickup: 1.800.463.3339.

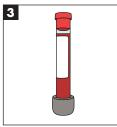
### **Specimen Collection Instructions**

Follow collection instructions carefully.

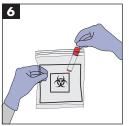
2



(First & Last). Date of Birth & Specimen Collection Date on the SST.



Gently invert the tube 4-5 times and allow blood to clot at room temperature for 30 minutes.



Place the SST into the biohazard bag.



Place the biohazard bag with all contents into the crushproof cardboard box.

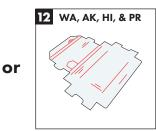
# **Specimen Collection Instructions Cont.**

**SERUM COLLECTION & SHIPPING INSTRUCTIONS** 



Put the crush-proof cardboard

box into the FedEx Express Clinical Pak. Seal securely.



Put the Crush-Proof Cardboard Box into the USPS Priority Mail Small Flat Rate Box. Seal securely.

### **Serum Requirements**

Serum volumes are listed on the Test Requisition Form.

An insufficient sample may result in the inability to complete testing for all panels ordered. Notification of the panels that could not be completed is issued with the partial items.

Hemolyzed, lipemic or icteric sera will be rejected.

### **Medications**

Immunosuppressive drugs such as oral or intranasal corticosteroids (e.g. prednisone, beclomethasone, fluticasone, triamcinolone) and topical cortisone suspensions and creams, in addition to immunemodulating drugs, may affect test results for antibody assessment.

### Important

US Biotek Laboratories is not a Medicare or Medicaid provider. Our test procedures may not be reimbursable by either.

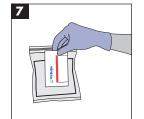
### **Avoid Specimen Rejection**

All patient information on the requisition form is required for COVID-19 tests and must be completed before specimen will be processed.

Label SST with Patient Full Name, Date of Birth AND Specimen Collection Date. A specimen tube missing this information will be rejected.

Patient Name on Serum Transfer Tube must exactly match Patient Name on Test Requisition Form. Do NOT use nicknames or abbreviations

Centrifuge at 1500-2000 RPM for 15 minutes.



Put the completed requisition form in the outside pocket of the biohazard bag.





Phone: 888-852-2723



Draw the blood utilizing the SST

provided.

1 fully drawn SST will usually yield about 3-4

mL of serum.